



#### Cooperation Fair 2016 Workshop - Beginners

#### Objectives of the session

• Have an overview on the European framework in which Interreg operates

• Get to know the Interreg 2 Seas Programme

Get information about the project development process





#### What is EU Cohesion Policy?

https://www.youtube.com/watch?v=INNa656Yn6s



# European Union's **274 regions**

### What is Interreg?

A financial and political instrument of the EU Cohesion policy (ERDF) aimed at implementing joint actions and policy exchanges between national, regional and local actors from different Member States



#### Interreg 2 Seas priority axis





"And should there be a sudden loss of consciousness during this meeting, oxygen masks will drop from the ceiling."



EUROPEAN UNIO

Interreg

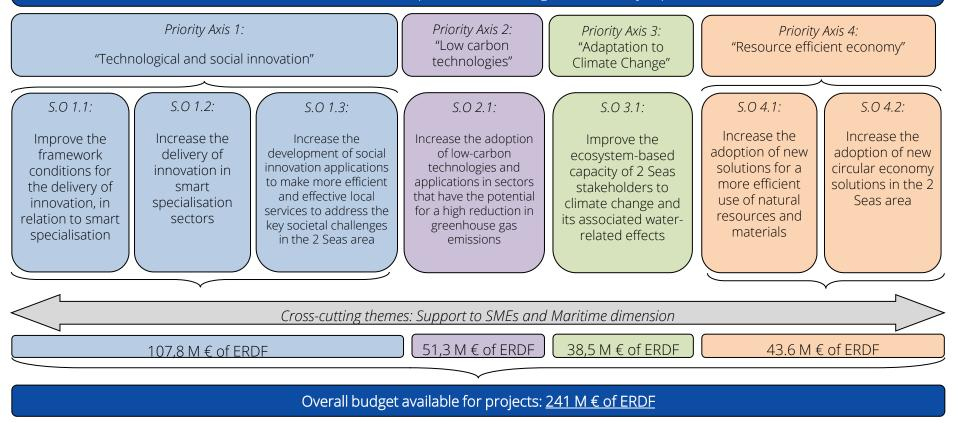
2 Seas Mers Zeeën



#### Overview of 2 Seas strategy 2014 – 2020

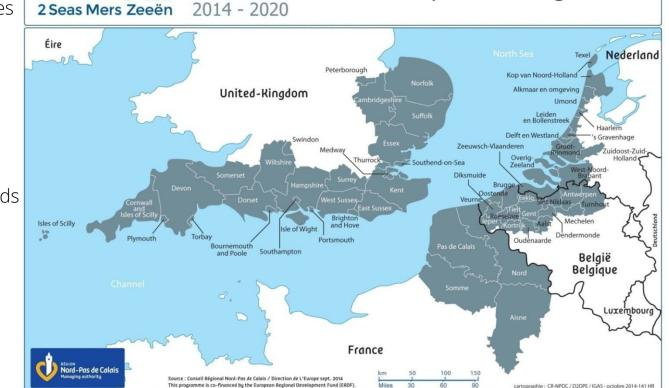
Overall objective of the 2 Seas Programme 2014 – 2020:

To develop an innovative knowledge and research based, sustainable and inclusive 2 Seas area where natural resources are protected and the green economy is promoted



#### Interreg 2 Seas area

4 Member States



**Interreg** 2 Seas Crossborder Cooperation Programme

- England

- France
- Belgium
- The Netherlands

# Interreg 2 Seas in a nutshell



- Total Programme budget: 241 M € ERDF
- ERDF reimbursement rate: up to 60%
- Cooperation between at least 2 partners from 2 different Member States, with at least 1 UK partner
- No minimum or maximum duration for projects
- No minimum or maximum budget







#### Examples of past 2 Seas cooperations



Setting-up of a cross-border fire brigade through the **MIRG-EU project** to rescue people from accidents occuring in the Channel or the North Sea

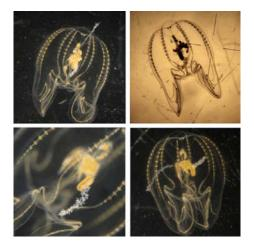






#### Examples of past 2 Seas cooperations

The **MEMO** partnership worked on improved controls and eradication methods of invasive jellyfish-like species that were accidentally introduced to the 2 Seas area.

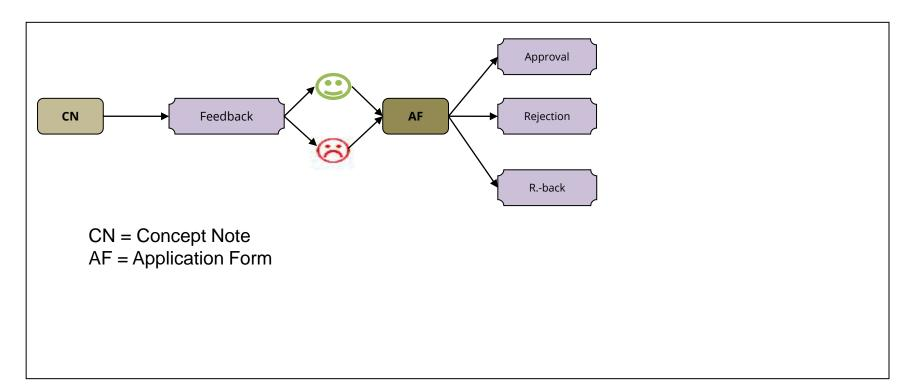








#### Interreg 2 Seas : Two-step-approach





# How to participate in a 2 Seas project?

# What is for you the basis for a good project <u>idea</u>?

In subgroups:1) What are the 3 most important aspects <u>at project idea stage</u>?

	Characteristics
-	Theme
1	Value for money
	Partnership
	Innovative aspect
(	Cooperation aspect
(	Stakeholders and beneficiaries
	Measurable and sustainable impact
	Project management

#### From project idea to concept note: Experience of a practitioner from an approved project

- 1. Project idea
- 2. Partner search
- 3. Project development process
- 4. Construction of draft budget







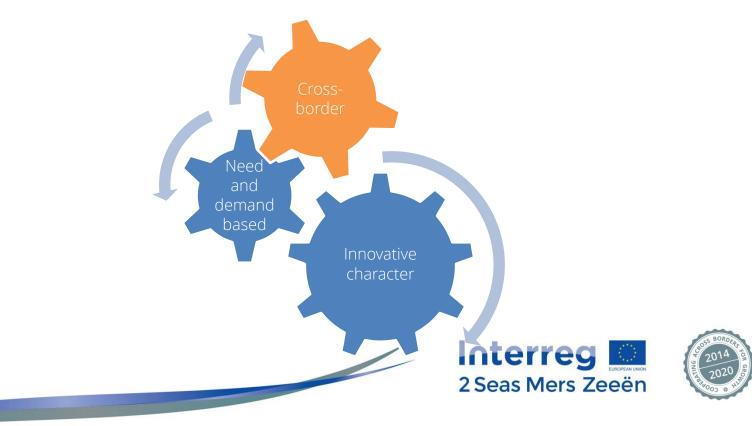


# 1. Project idea

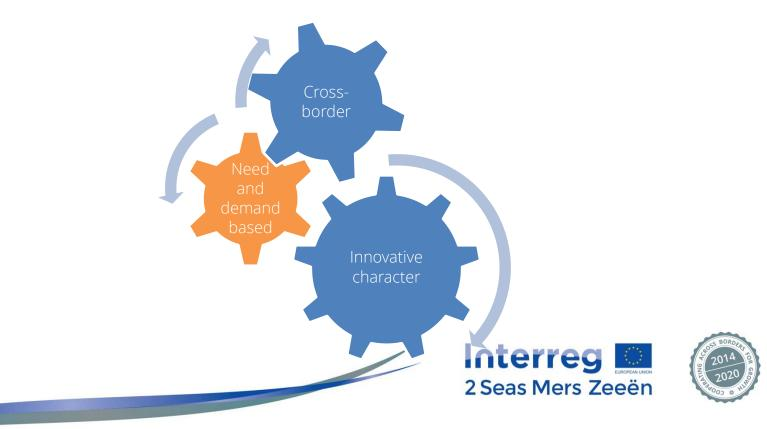
#### 3 key components to answer at early stage:



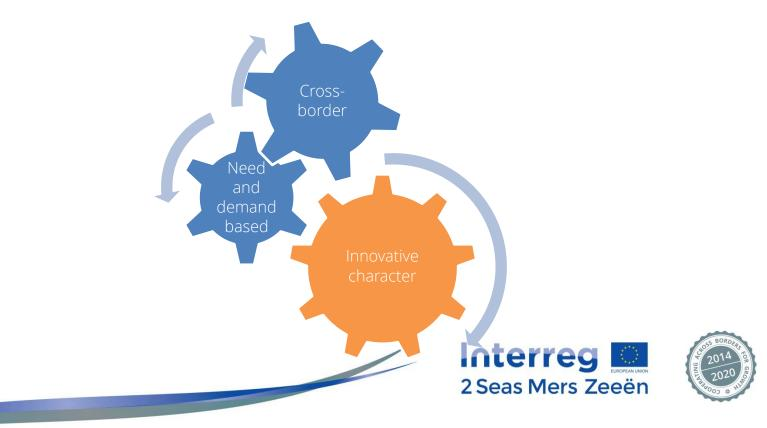
#### What is the added value of cooperation?



#### Is the need clearly identified?



#### What is new about my project?







#### 2. Partner search

#### Partnership requirements

- At least 2 partners:
  o minimum 2 Member States
  o at least 1 partner from the UK
- Any organisation can be eligible in the Programme apart from:
  - o Organisations without legal personality
  - Consultancy firms with as primary objective the development and management of EU projects
- No maximum amount of partners



#### Type of partners within a project

Two types of partners can be found within a 2 Seas project:

- Project partner:
  - financially contributing and getting ERDF,
  - actively involved in several project work packages.

#### • Observer partner:

- having an interest in (a part of) the project,
- that does not financially benefit from the project (no ERDF).







#### What is a balanced partnership

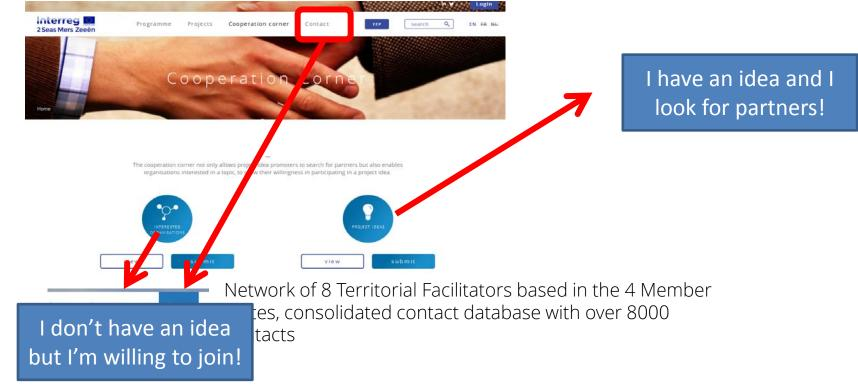
Different ways of proposing a pertinent partnership, the key principles are:

- 1. Thematical experience: expertise in the theme!
- 2. Geographical coverage: wide geographical coverage
- **3.** Sectorial coverage: Do I cover all necessary sectors and types of partners?





# How to build a partnership? Partner search tools



#### Partner search: Programme assistance

Dries Debruyne d.debruyne@interreg2seas.eu Matthias Verhegge m.verhegge@interreg2seas.eu

Julie Delbarre j.delbarre@interreg2seas.eu Charlotte Noblot c.noblot@interreg2seas.eu

Marjolijn Lindeman m.lindeman@interreg2seas.eu Wieteke Wolterbeek w.wolterbeek@interreg2seas.eu



Sallyann Stephen (interim) Sallyann.Stephen@communities.g







#### Experience of the practitioner









# 3. Project development process

### How to develop the project?

- Put all partners' experience on the table and map ideas
- Focus the **common issue/need** that the project wishes to tackle
- Identify the **potential solution** for this issue
- Define the **long term effect(s**)/changes that you are aiming to achieve







#### Experience of the practitioner

What was the approach followed in the ISE project?





#### Contribution to the Programme

- Demonstrate how your proposal contributes to the Programme
  Specific Objectives
- Check the **Programme output indicators** proposed for your SO and compare to the outputs you propose
- Check the **Programme result indicator** proposed for your SO and assure your project contributes to it



### Project intervention logic

- What do I want to change with my project idea?
  = project result
- How do I want to realise these changes?
  = overall objective, further broken down in specific objectives
- What are the concrete, tangible outputs I want to deliver and how will I achieve them
  - = outputs
- Why are these outputs needed
  =specific result





#### Project intervention logic

<u>https://prezi.com/d4wnxkssisos/territorial-</u> <u>challenge/</u>











# 4. Construction of draft budget

# How to construct a budget

At Concept note stage only estimated total project budget required!

- 1. Estimation at partner level:
  - should reflect involvement in delivery of project outputs
  - Should reflect the duration of the involvement
  - should reflect type of costs required (big supplier costs, equipment, investment needed or not?)
- 2. At project level:
  - Addition of partner budgets
  - Main principle is value for money!








#### Experience of the practitioner





# And now: a practical exercise!







# Project idea



My organisation works in neighboroughs where it has been observed that a vast amount of material (furniture, electrical appliances, bicycles, etc.) is thrown away every day. The same issues have been identified by other organisations located in the 2 Seas area. All together, we would like to set up a crossborder project working on the reduction of waste implying a co-creation with the citizens.







In a previous project, we have started developing different activities related to the management of the 2 Seas coasts. With the five partners involved in the past project, we would like to continue working together in order to improve the preservation of this unique area, implying sustainable results.



#### Partner search

Together with other universities, we work on the development of an innovative electric vehicle. The partnership is made of:

Partner name	Member State	Typology	Expertise
ACOS	BE/FL	Higher education & research	electromechanics
University of D.	UK	Higher education & research	Technical expertise in gears and motors
Université CG	FR	Higher education & research	engineering

#### Partner search

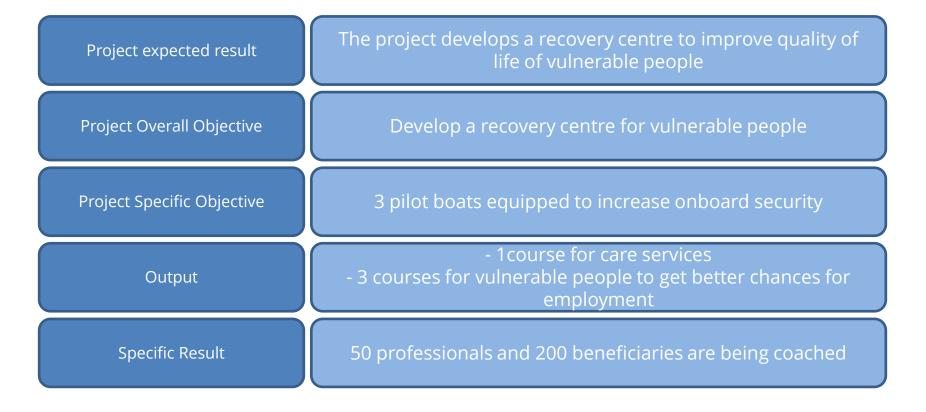
A partnership has been set up to implement a innovative project about crossborder solutions to fight against invasive species. The partnership is made of the following organisations:

Partner name	Member State	Туроlоду
AT University	NL	Higher education & research
AGH	BE/FL	SME
G. County Council	UK	Public organisation
Consultant fundation	FR	Consultancy firm
НН	UK	Charity

# Intervention logic 🕐



# Intervention logic



# Target group



Our project aims at developing app' for people suffering from diabetes. 6 partners (3 universities, 2 councils and 1 SME) are involved in the project. The project will be constructed as such:

2016	identification of the needs by the partners involved in the project
2017	development of the different app' by the technical partners
2018	test of the app' with the target group





# Thank you for your participation

