**KU LEUVEN** 



# Simulating the impact of climate change and SUDS on urban floods

dr. ir. Vincent Wolfs Prof. dr. ir. Patrick Willems

> Water Resilient Cities Mechelen, 4<sup>th</sup> October 2017

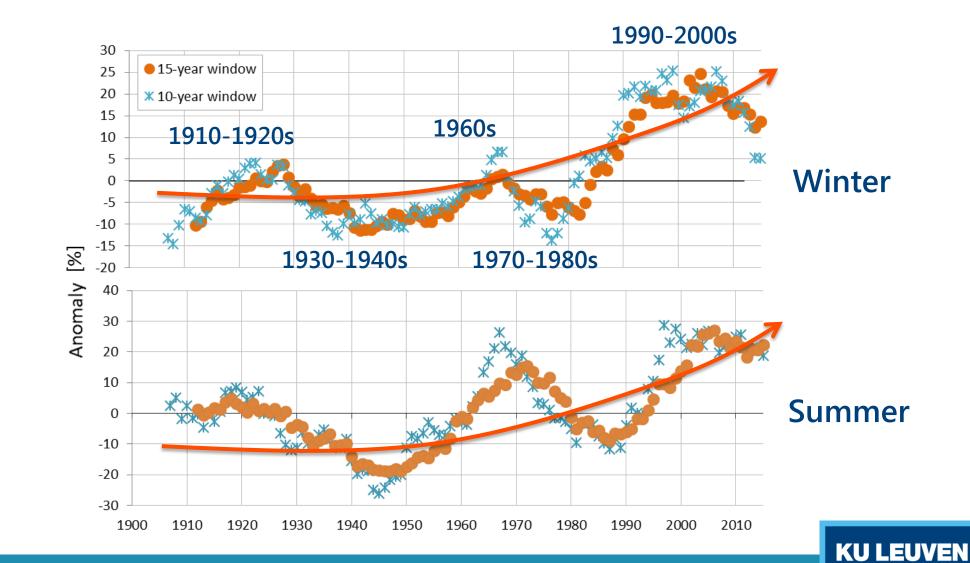


## Rainfall extremes are changing

Analysis on the Uccle time series



#### Historical trend in rainfall extremes?

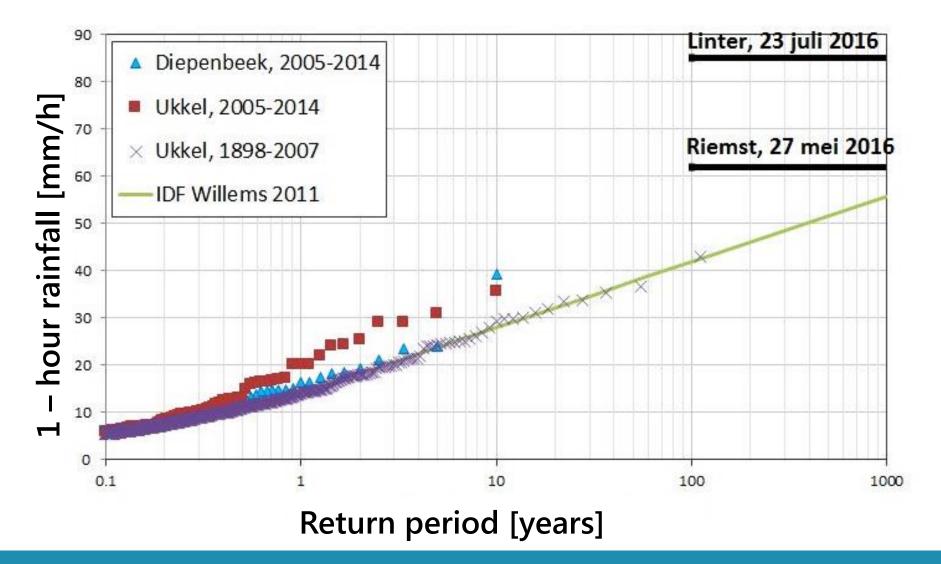


**KMI** Unique data set:

10-minute rainfall

since 1898

### Extreme rainfall May-July 2016



#### Consequences of climate change

#### Increased flood risk

#### Longer dry periods









### Towards water resilient cities



## Adaptive infrastructure



#### Win-win use of open spaces

#### Technology

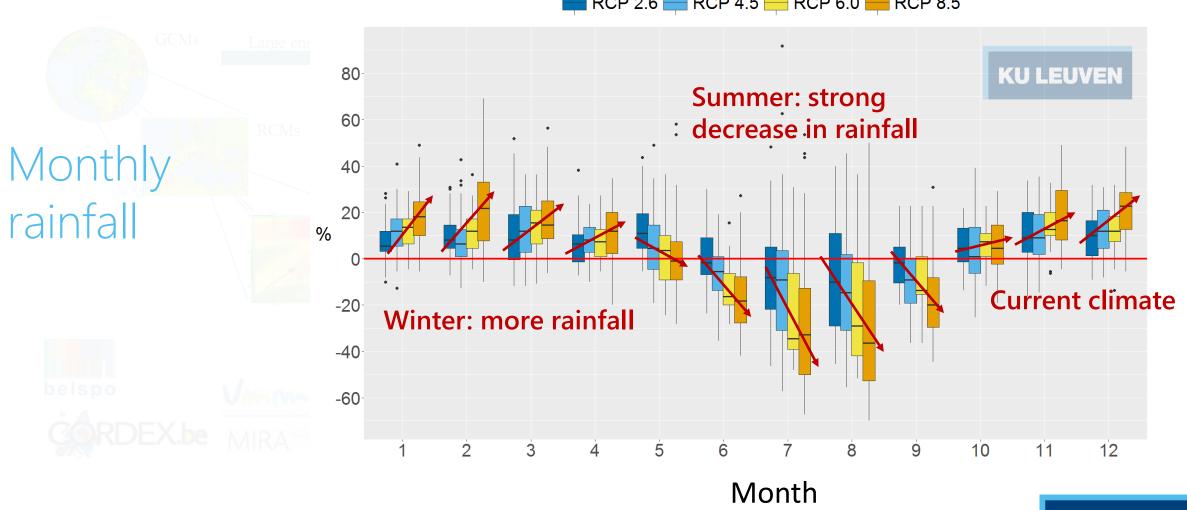
- Climate scenarios
- Modelling
- Forecasting
- Go for innovations

**KU LEUVEN** 

**Behavioural** 

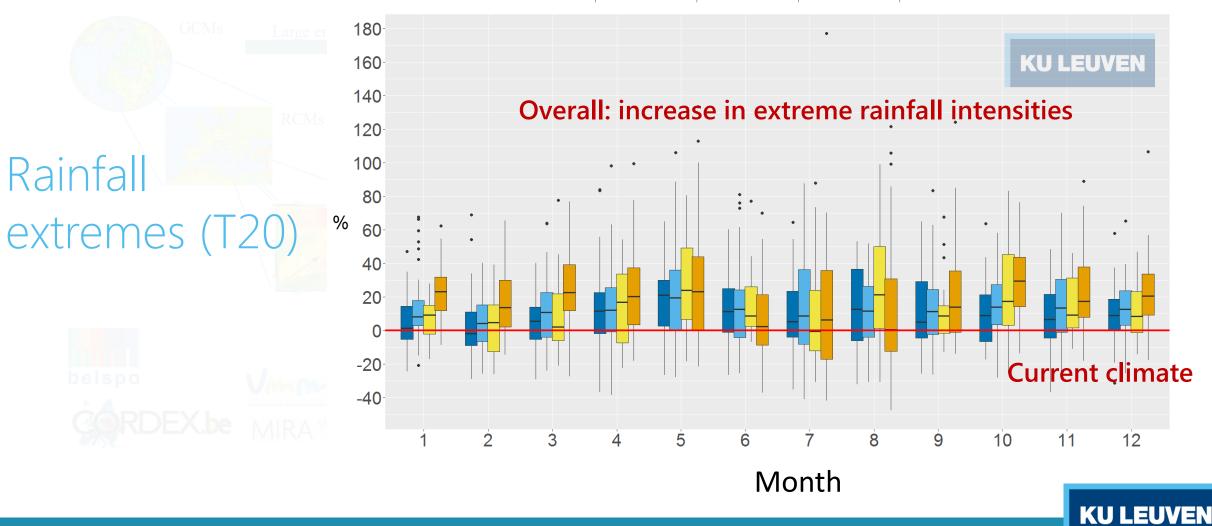
change

### **Climate scenarios**



RCP 2.6 RCP 4.5 RCP 6.0 RCP 8.5

### **Climate scenarios**



RCP 2.6 RCP 4.5 RCP 6.0 RCP 8.5

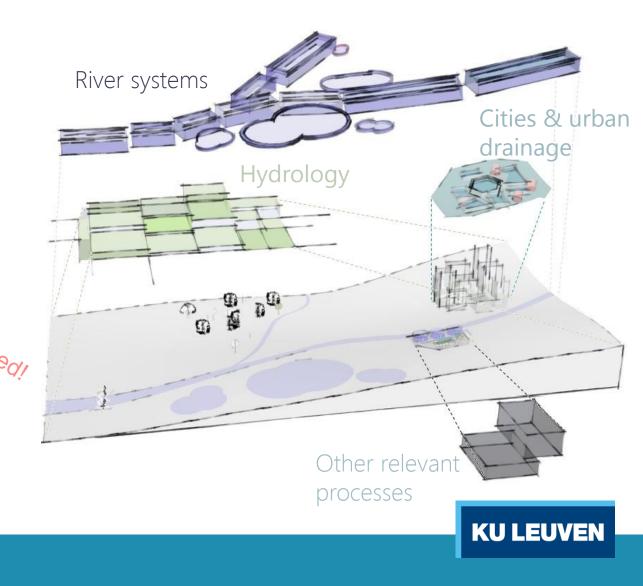
## Models as planning tools

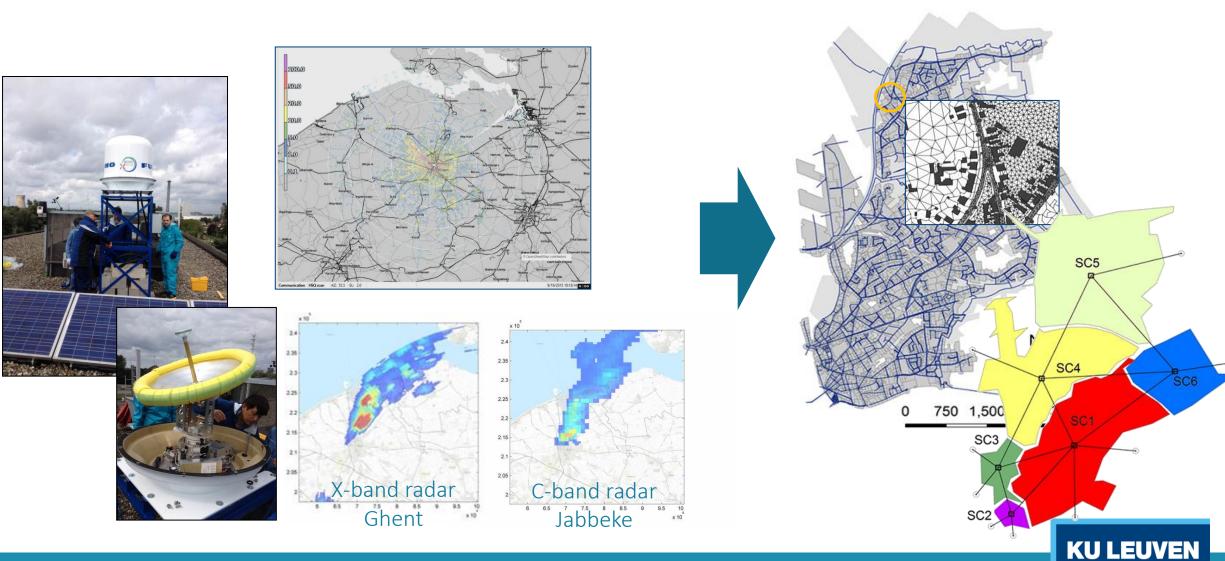
#### **Designed for cities & industry**

Siric

- Design SUDS & quantify their effect
- Simulate 100 years in seconds
- See the impact of climate change
- Created with VLARIO & industry







#### Forecasting & real-time control

Flood forecasting

### Support innovations: BRIGAID (EU H2020)



#### BRIDGING THE GAP FOR INNOVATIONS IN DISASTER RESILIENCE



#### Smart green roof Impact on floods & ecological parameters





Workshop February '17: How to make our district climate proof?



Hemelswater as innovator Alternative use of rainwater

## Questions? Innovations to test? Interesting case or idea to quantify?

vincent.wolfs@kuleuven.be patrick.willems@kuleuven.be